

Proposed 2012-2017 Capital Program and the 2012 Capital Budget

Presented to

The Environment Committee

August 9, 2011

Bryce Pickart

Assistant General Manager

Topics

Capital Improvement Program (CIP) 6-Year Plan

Authorized Capital Program Multi-Year Authorization

Capital Budget Annual Appropriation

Proposed Schedule

Aug 9th	Capital Program and Budget
Aug 23rd	Capital Finance Plan and Interceptor Rehabilitation Program
Sep 28th	Incorporate into the Unified Capital Improvement Program and Unified Capital Budget
Oct 26th	Council Authorizes Public Comment
Dec 14th	Public Hearing and Adoption

Capital Program Strategy

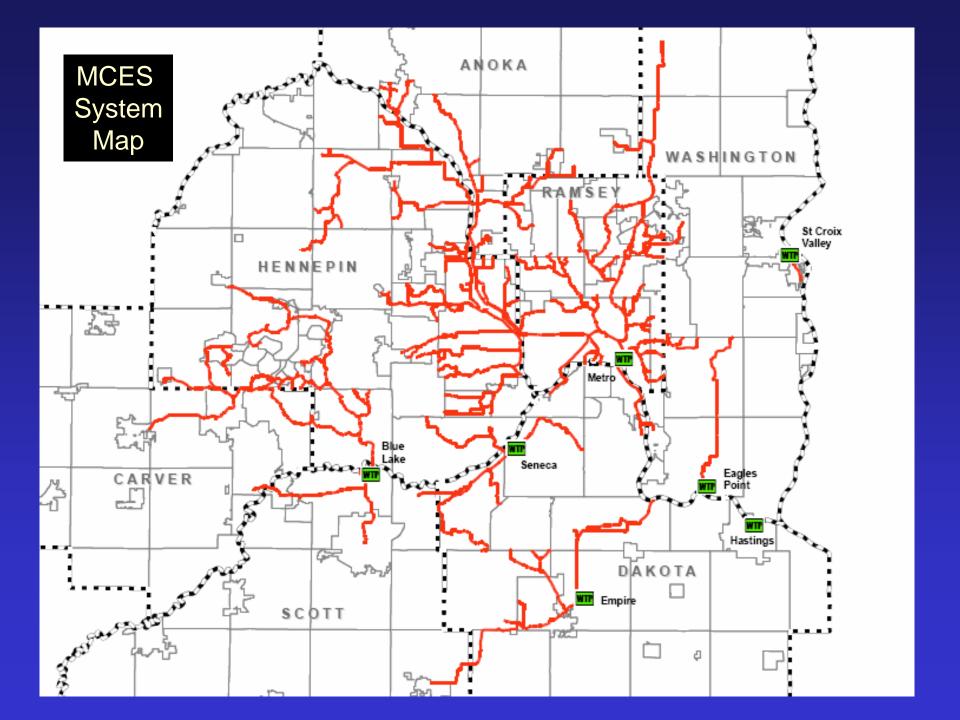
- Preserve Infrastructure (\$5 Billion Asset)
- **■** Meet Commitments

Prepare for Future

Capital Program Objectives

- Rehabilitation (Preserve)
- Growth (Expand)
- Quality (Improve)

Proposed 2012 – 2017 Capital Improvement Program



Key Projects - Plants

Blue Lake Plant

- Rehabilitation
- Solids Processing/Energy

Metropolitan Plant

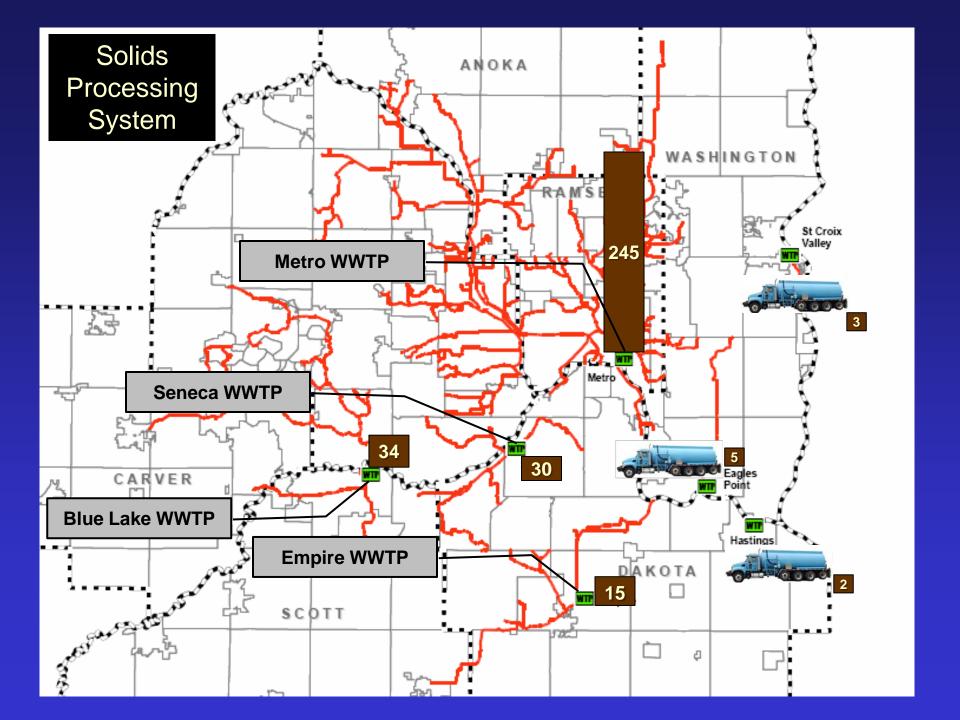
- Solids Processing
- Rehabilitation

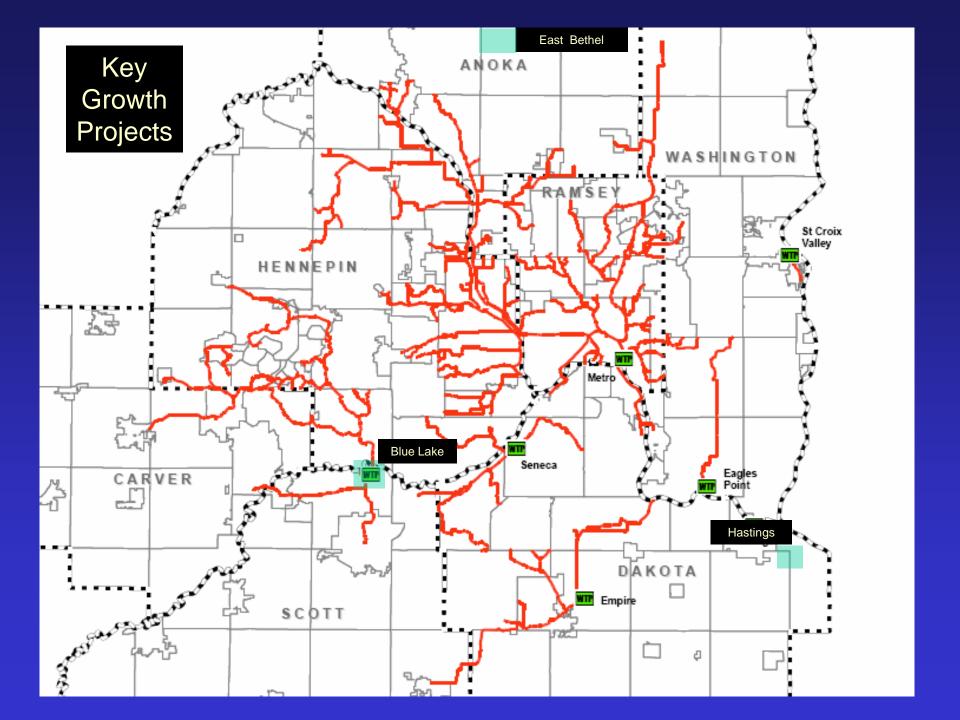
East Bethel Plant

■ Water Reclamation Facility





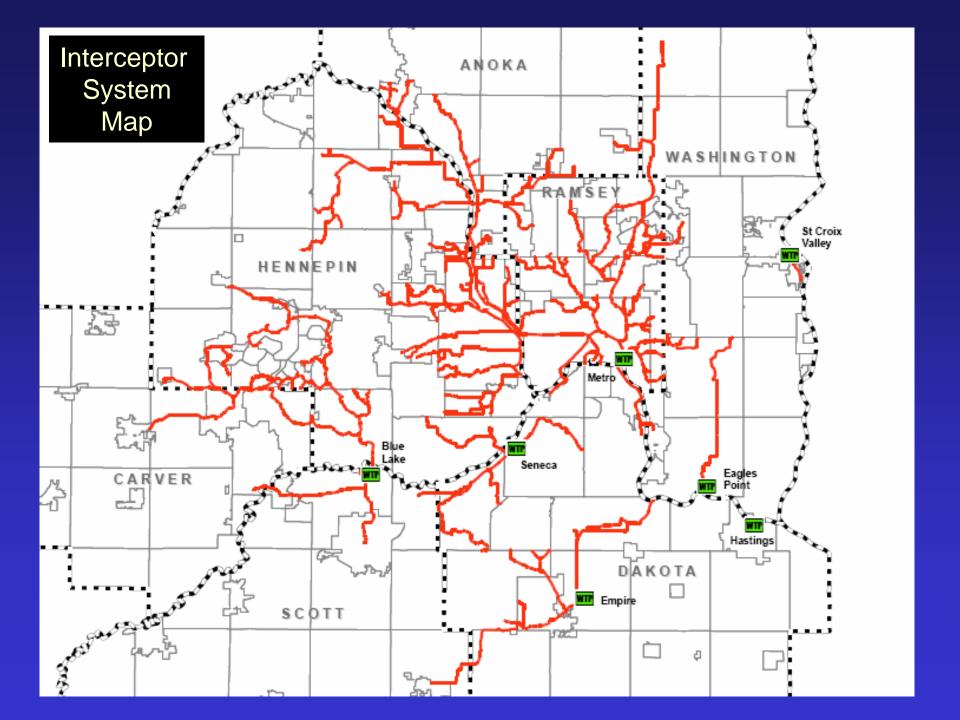




Quality

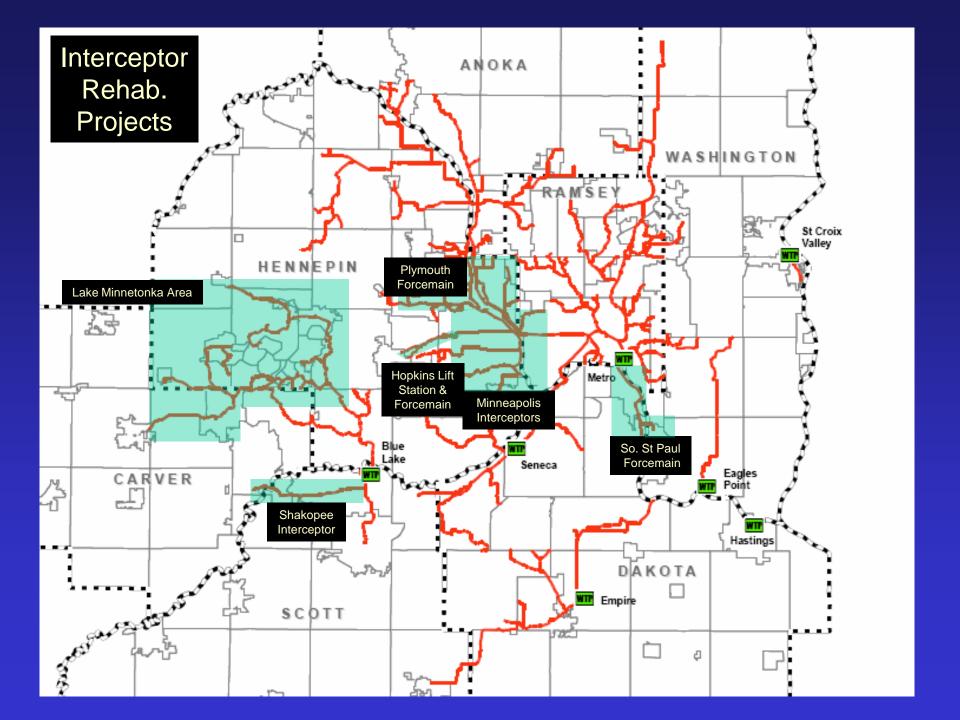
Current permit conditions have been met

- CIP <u>excludes</u> capital improvements for potential future permit requirements
- Focus on reliability and energy conservation

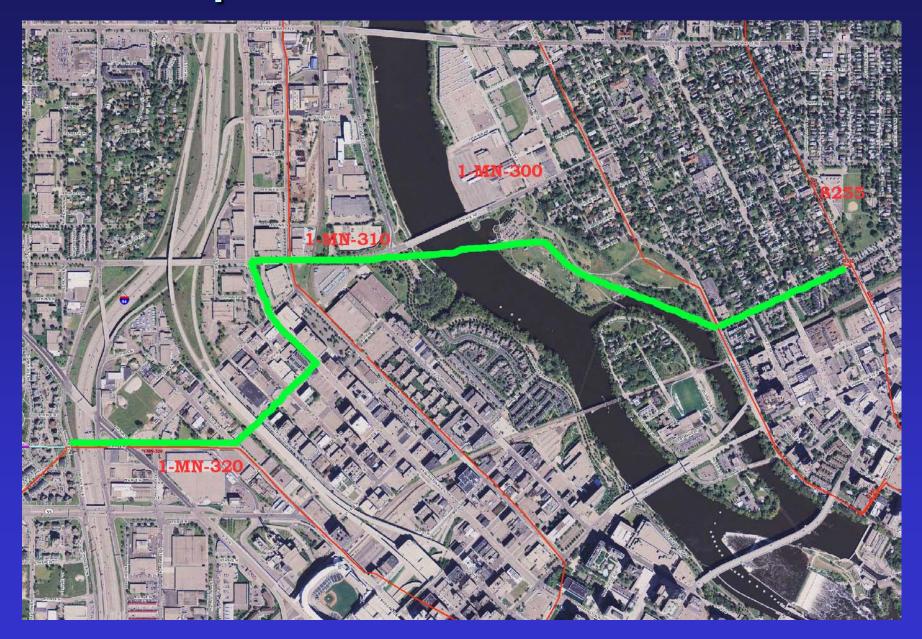


Rehabilitation Priorities

- Pipes Susceptible to Corrosion
- Materials Susceptible to Failure
- Poor Soils



Minneapolis 1-MN-310/320 Diversion

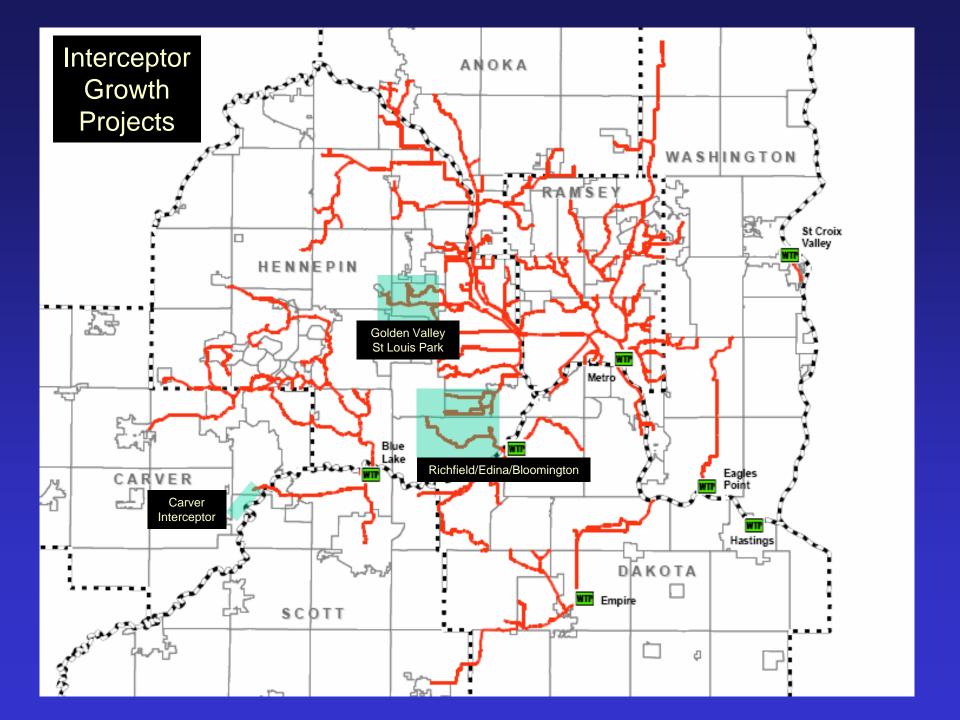


Mpls Interceptor Rehabilitation Program

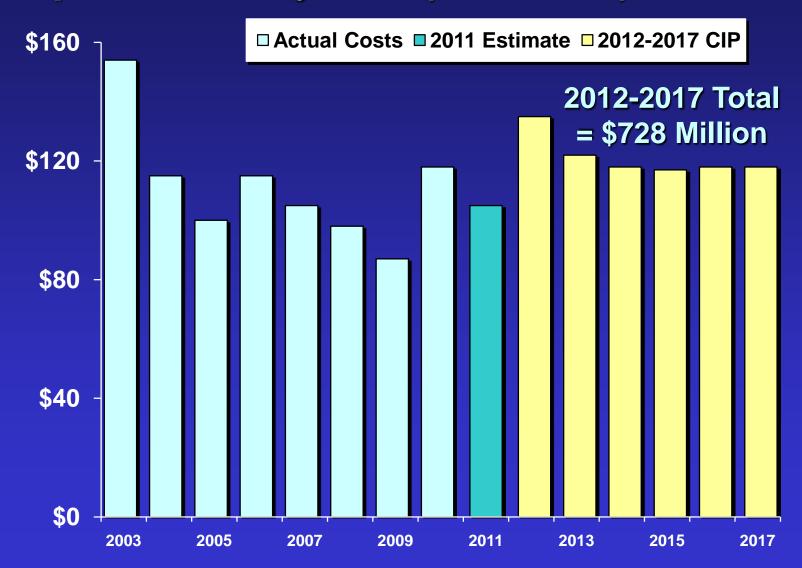
2011 - 2015	2016 – 2020	2021 – 2025	
Phase 1* Corrosion, Materials	1-MN-310/320 Diversion Tunnels**	Pipe-in-Pipe Separation	
	Phase 2 Corrosion, Regulators 2014 - 2020	Phase 3 1-MN-310/320	

*New Project for 2012; Facility Plan underway

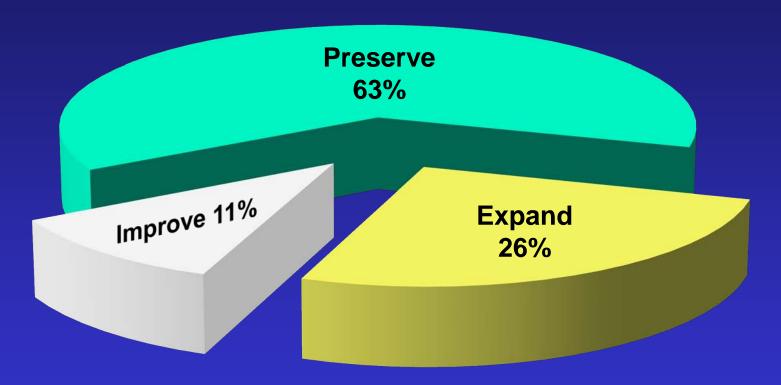
** Project #8068, Preliminary Engineering Phase



Expenditures by Year (\$ millions)

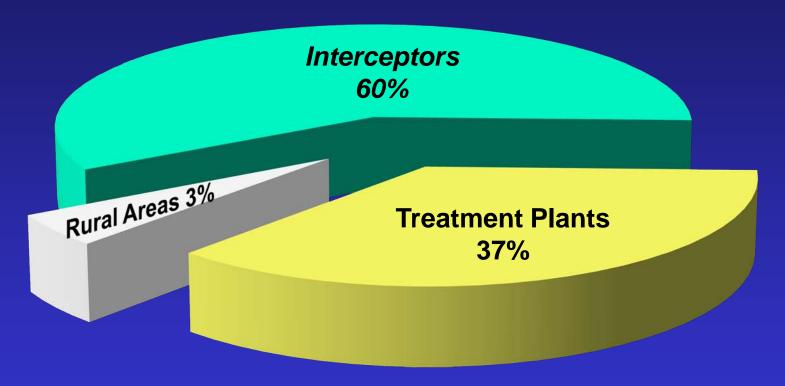


Cost Breakdown by Project Objective



Total Program 2012 - 2017 \$728 Million

Uses by Category



Total Program 2012 - 2017 \$728 Million

Major Changes to the CIP

Metro Solids Scope

\$80 Million

Mpls. Interceptor Rehabilitation

\$50 Million

Proposed 2012 Authorized Capital Program

Authorized Capital Program Requests

- **■** Four New Projects
- Adjustments to Existing Projects
- Authorization of the Construction Phase for the Golden Valley Area Improvements Project
- Deletion of Completed Projects

Summary of Proposed Changes

Current Authorizations \$981,600,000

■ New Projects 49,000,000

Adjustments 1,200,000

■ Completed Projects -81,000,000

Proposed 2012 Authorization

\$<u>950,800,000</u>

Projects in Preliminary Engineering

Solids Processing Improvements

- Metropolitan Plant
- Empire Plant
- Seneca Plant

Interceptor Rehabilitation Program

- Mpls 1-MN-310/320 Diversion
- **Mpls Interceptors Phase 1***
- Victoria Interceptor*

*Facility Plan (PFA loan requirement) concurrent with design

New Projects

- Preliminary Engineering
 - Empire Solids
 - Seneca Solids

- \$500,000
- \$500,000
- Interceptor Rehabilitation
 - Minneapolis Interceptors
 - Victoria Interceptor

\$43,000,000

\$5,000,000

New Projects

\$<u>49,000,000</u>

Minneapolis Interceptor Rehabilitation



Interceptors 1-MN-311, 312, 313, 314

Minneapolis Interceptor Rehabilitation



Interceptors 1-MN-341, 342, 343

Minneapolis Interceptor Rehabilitation



Interceptor 1-MN-330



Victoria Interceptor

Summary of Adjustments

Metro Solids	-\$14,800,000
■ Bloomington-Edina-Richfield	-11,000,000
■ Golden Valley-St Louis Park	26,000,000
■ Interceptor Rehab. – Trenchles	s -2,000,000
■ Meter Improvements	2,000,000
■ Plymouth Forcemain Rehab.	2,000,000
■ Septage Management	-1,000,000

Adjustments

<u>\$1,200,000</u>

Deletion of Completed Projects


- Seneca Disinfection & Phosphorus
- Burnsville Interceptor Rehabilitation
- East Maintenance Base
- Hilltop Interceptor Rehabilitation
- Mpls/St Paul Interceptor Improve.
- Northwest Interceptor Improve.
- Southeast Anoka County Improve.

Completed Projects - \$81,000,000

Construction Schedule: Plants

Project	2012	2013	2014	2015	2016	2017
Metro Rehab.						
Metro Solids						
Blue Lake Expansion						
Hastings Plant						
Empire Solids						

Construction Schedule: Interceptors

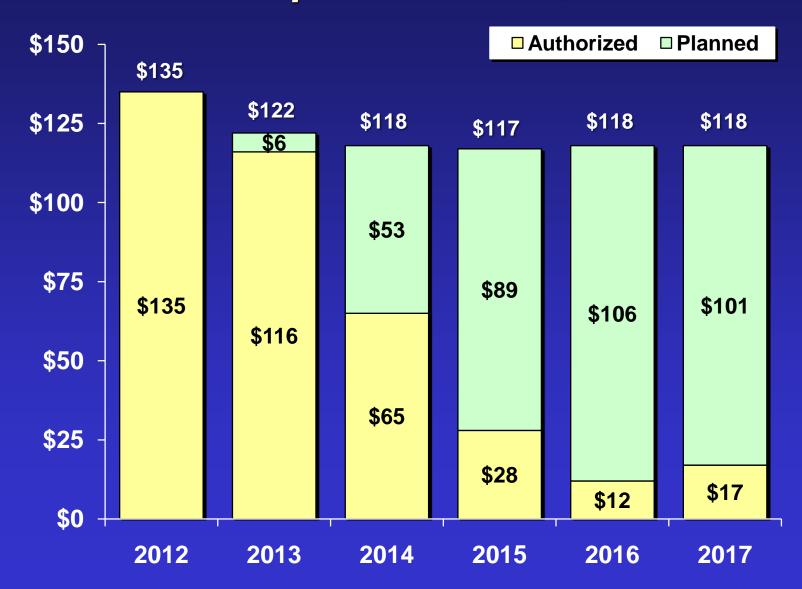


Proposed Authorized Capital Program

Expenditures (\$ millions)



2012 - 2017 Expenditures = \$728 million



2011 Capital Budget

Planned Expenditures \$142 Million

Current Projections \$105 Million

Underrun \$37 Million

Reasons for the Underrun

Construction ahead of schedule (more expenses in 2010; less in 2011)

Example: Blue Lake Plant \$6 Million

Construction Costs lower than the estimates (good bids)

Example: Interceptor-Rehabilitation \$2 Million

Reasons for the Underrun

Delays in starting construction due to permitting, property acquisition, etc.

Examples: Hopkins System Rehab. \$7 Million

South St Paul Forcemain \$3 Million

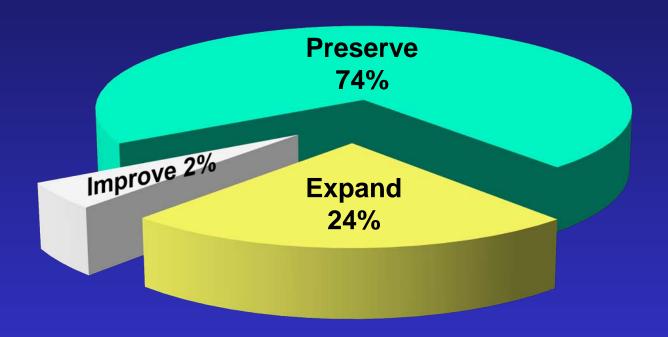
East Bethel Facilities \$3 Million

Blue Lake Interceptor Rehab. \$3 Million

Delays in starting construction due to re-bidding.

Example: Metro Plant Rehabilitation \$3 Million

Proposed 2012 Capital Budget



2012 Capital Budget

\$135 Million

Summary

Capital Improvement Program

\$728 Million

Authorized Capital Program

\$951 Million

Capital Budget

\$135 Million

Proposed Schedule

Aug 9th	Capital Program and Budget
Aug 23rd	Capital Finance Plan and Interceptor Rehabilitation Program
Sep 28th	Incorporate into the Unified Capital Improvement Program and Unified Capital Budget
Oct 26th	Council Authorizes Public Comment
Dec 14th	Public Hearing and Adoption