

Clean Water Fund



Keith Buttleman
Assistant General Manager,
Environmental Quality Assurance



Clean Water, Land and Legacy Amendment

0.375% increase in Sales and Use Tax

- 33% Outdoor Heritage Fund (approximately \$91 million in FY 2011);
- 33% Clean Water Fund (approximately \$91 million in FY 2011);
- 14.25% Parks and Trails Fund (approximately \$39 million in FY 2011);
- 19.75% Arts and Cultural Heritage Fund (approximately \$54.5 million in FY 2011).

Metropolitan Council Clean Water Fund Allocations

2009 Legislative Session

- Requested: \$938,000 for FY10-FY11
- Allocated: \$400,000 for FY10

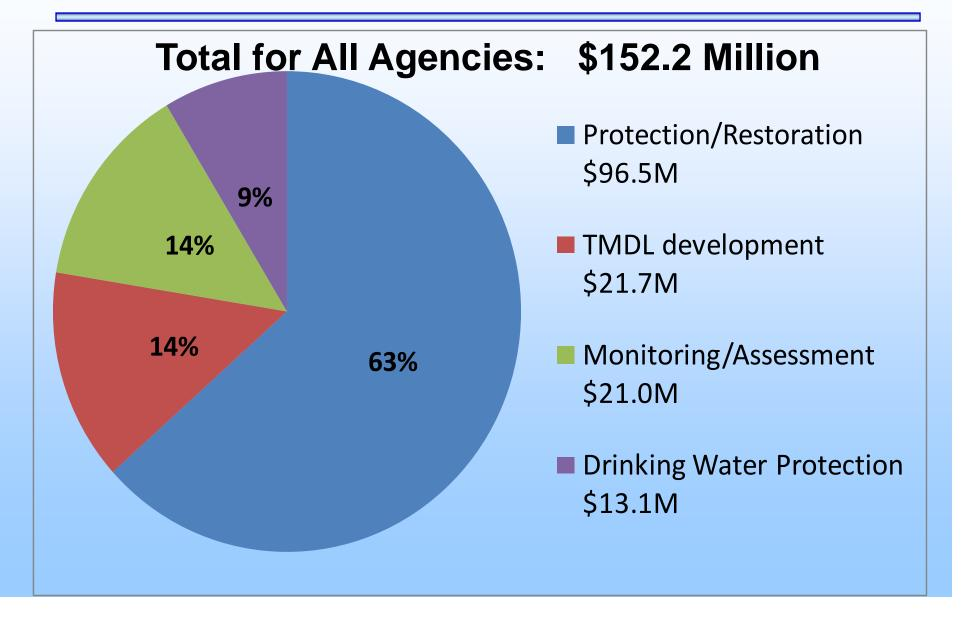
2010 Legislative Session

- Requested: \$500,000 for FY11
- Allocated: \$400,000 for FY11

2011 Legislative Session

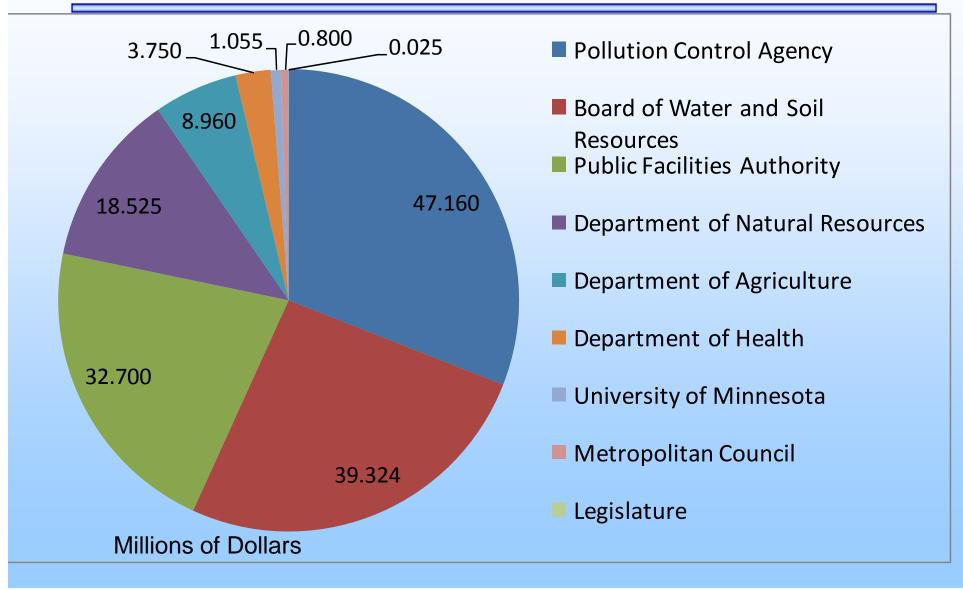
Requested: \$1million for FY12-FY13

Clean Water Fund Allocations FY10-11





Clean Water Fund FY 10-11 Allocations by Agency



Metropolitan Council FY 2010 Activities

- Geologic mapping and assessment
- Evaluation of connection of surface water and groundwater
- Local assessment: East Bethel
- Development of water conservation planning tools



Metropolitan Council FY 2011 Activities

Local assessments

- Eastern Carver County (Seminary Fen)
- Southern Washington County (Valley Branch Trout Stream)
- Stormwater reuse feasibility study
- Map aquifer vulnerability across region
- Map groundwater contaminant plumes

FY 2012-13 Clean Water Fund Request

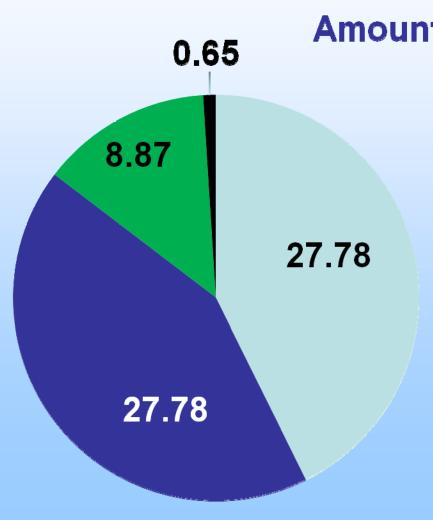
\$1 million for FY12-13

- Local Assessments \$300,000
- Hydrogeologic Studies \$200,000
- Water Use and Conservation \$250,000
- Regional Groundwater Model Optimization and Application - \$250,000



FY 2010-11 ppropriation

Parks & Trails Fund Appropriation

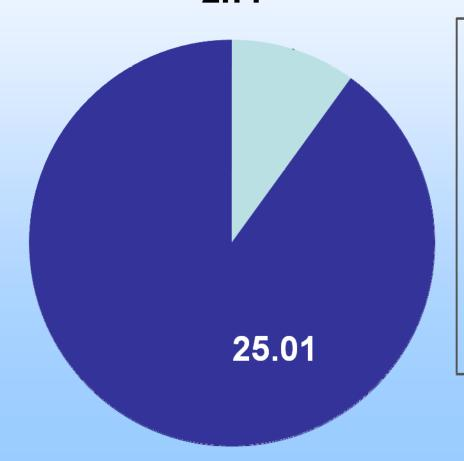


Amount (\$ millions)

- DNR State Parks & Trails
- Metro Council Metro Regional Parks System
- DNR- Statewide regional park and trail grants
- U of M/DNR -- Inventory and 25 Yr. Plan

FY '10-11 Appropriation to Metro Regional Park System

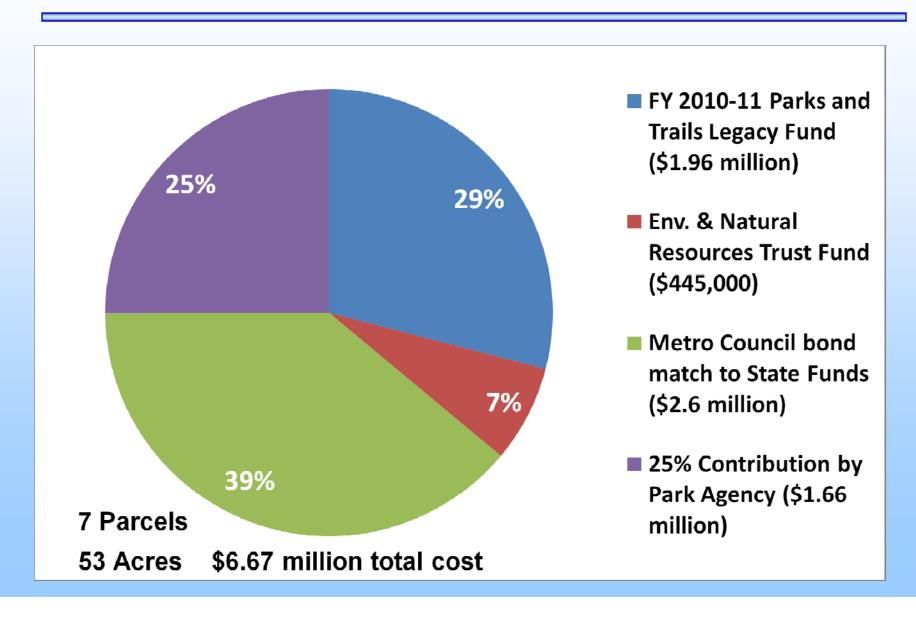




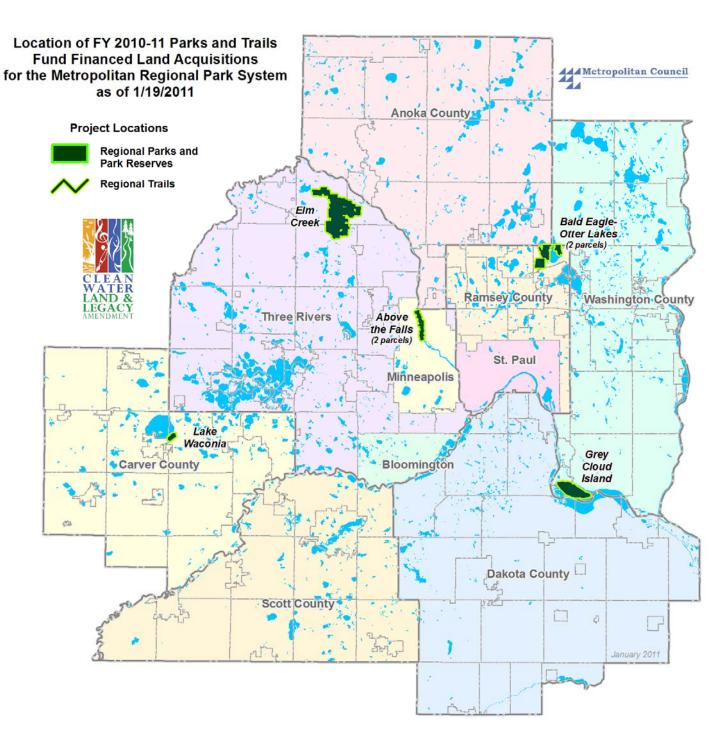
Park Acquisition **Opportunity Grants**

Non-Acquisition **Grants Disbursed to Park Agencies**

Park Acquisition Grants from FY 2010-11 Parks & Trails Fund







Formula for Metro Regional Park Agency Share

- Population of Park Agency Jurisdiction (35%)
- Total Visits (20%)
- Operations Expenses (20%)
- Non-local Visits (15%)
- Land Managed (10%)

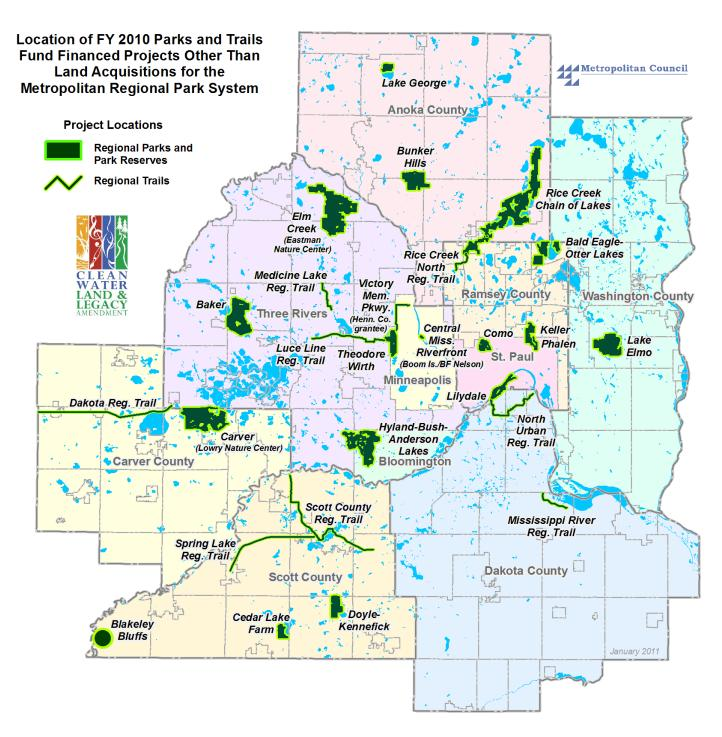


Metro Regional Park Agency Share

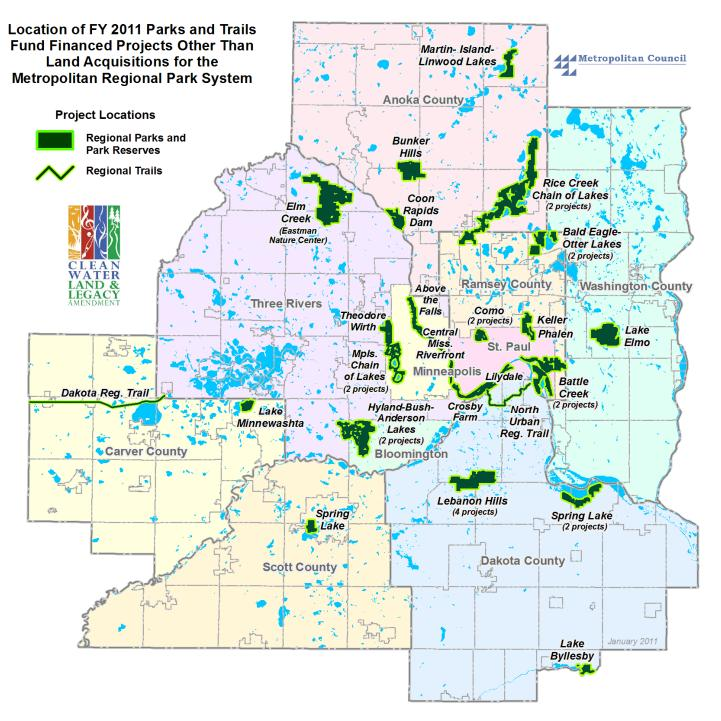
(\$ millions)

Anoka County	Bloomington	Carver County	Dakota County	3 Rivers Park District
\$ 2.43	\$ 0.43	\$ 0.45	\$ 1.99	\$ 5.86
Mpls. Park & Rec. Board	Ramsey County	St. Paul	Scott County	Washington County
\$ 5.91	\$ 2.14	\$ 3.88	\$ 0.54	\$ 1.31









FY 2012-13 Parks & Trail Fund Request

\$16.163 million for FY '12 -13 each year

