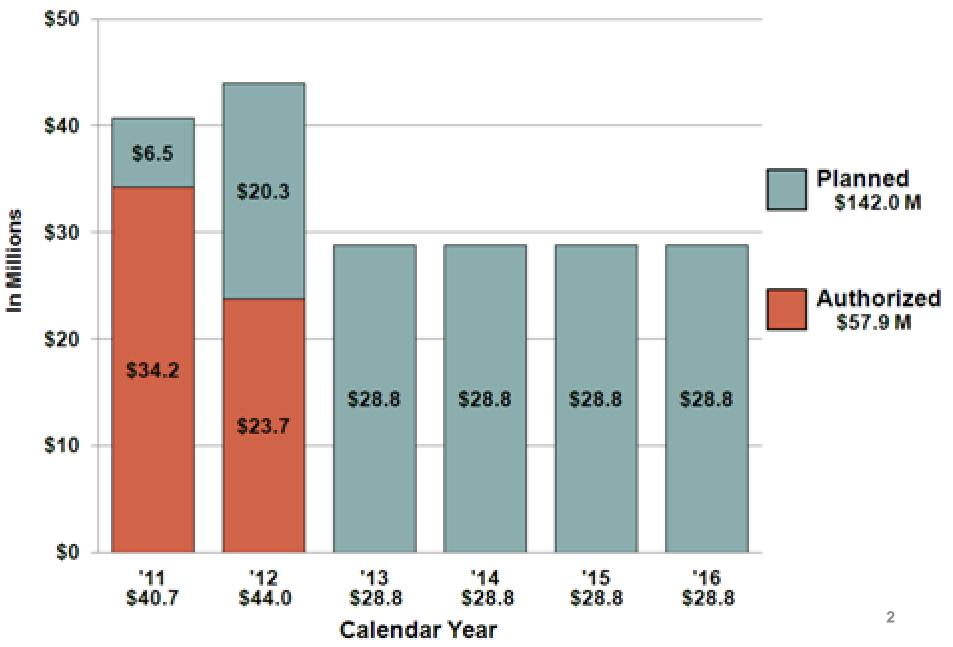


2011-16 Proposed **Regional Parks** Capital Improvement Plan (CIP)

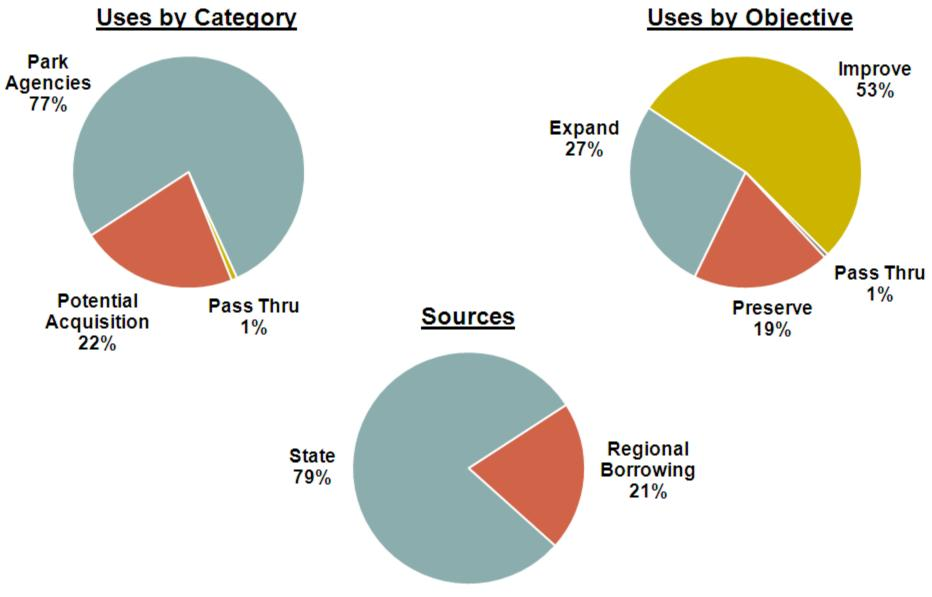
Parks and Open Spaces

2011-16 Capital Improvement Plan: \$199.9 M



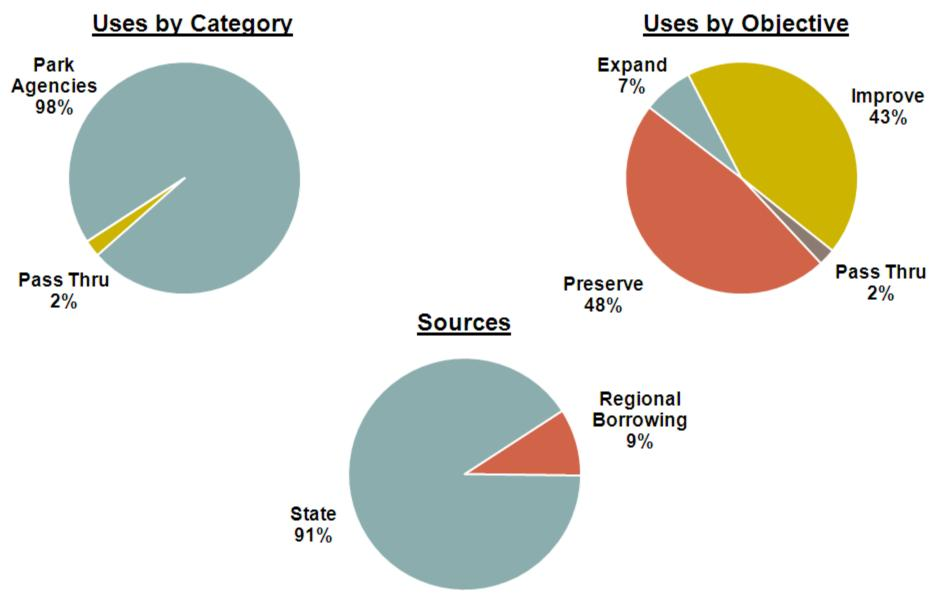
Parks and Open Spaces

2011-16 Capital Improvement Plan: \$199.9 M



Parks and Open Spaces

2011 Capital Budget: \$34.2 M



Parks CIP Purposes, Sources, and Shares

Purpose and Funding Source	State Share	Regional Share	
Specific projects State bonds & Metro Council bonds	60%	40%	
Specific projects 90% of Parks and Trails Fund Appropriation	100%		
Land Acquisition 10% of Parks and Trails Fund, Environment and Natural Resources Trust Fund & Metro Council bonds	60%	40%	
Specific projects State bond pass-through grants	100%	5	

Parks CIP Purposes, Sources, and Annual Amounts

Purpose Funding Source	State Amount	Regional Amount
Specific projects State bonds & Metro Council bonds	\$5.25 million	\$3.5 million
Specific projects 90% of Parks and Trails Fund Appropriation	\$13.6 million	
Land Acquisition 10% of Parks and Trails Fund, Environment and Natural Resources Trust Fund & Metro Council bonds	\$2.55 million	\$1.7 million
Specific projects State bond pass-through grants	\$5 to \$8 million	6

\$17.5 M 2010-11 State & MC Bonds--Parks CIP & \$24.9 M FY 2010-11 Parks & Trails Fund

Agency Shares (\$ Thousands)

				•	
	Anoka County	Bloom- ington	Carver County	Dakota County	3 Rivers Park District
State & MC Bonds	\$ 1,815	\$ 433	\$ 423	\$ 1,807	\$ 3,618
Parks & Trails	\$ 2,429	\$ 429	\$ 452	\$ 1,990	\$ 5,867
	Mpls Park & Rec. Bd.	Ramsey County	St. Paul	Scott County	Washing- ton County
State & MC Bonds	\$ 3,865	\$ 1,461	\$ 2,346	\$ 573	\$ 1,159
Parks & Trails	\$ 5,917	\$ 2,144	\$ 3,885	\$ 542	\$ 1,311

Park Acquisition Opportunity Grants

- \$20 million granted since 2001 to partially finance land acquisition
- Over 1,820 acres acquired worth \$58.8 million (purchase price and associated costs)
- 75% financed by Park Acquisition Opportunity Grant and potential CIP reimbursement
- 25% local match