
Employment Trends in the Twin Cities, 2000-2007

Libby Starling
Research Manager

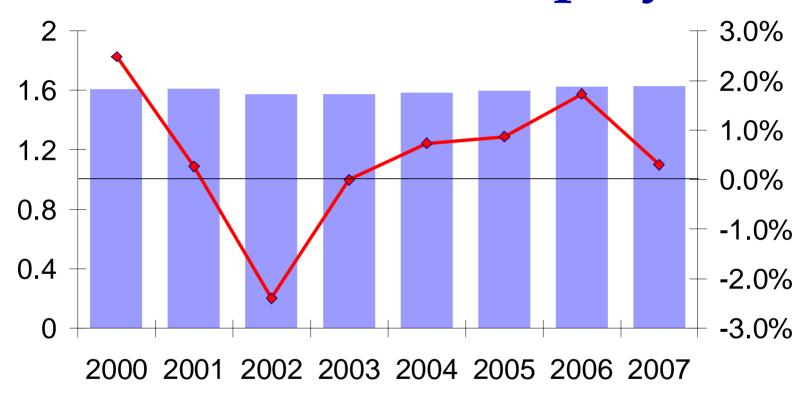


The big picture

- Employment at a new high
- Slowing job growth
- 14th among 25
 largest metro areas
- Lagging national job growth



Total Twin Cities employment

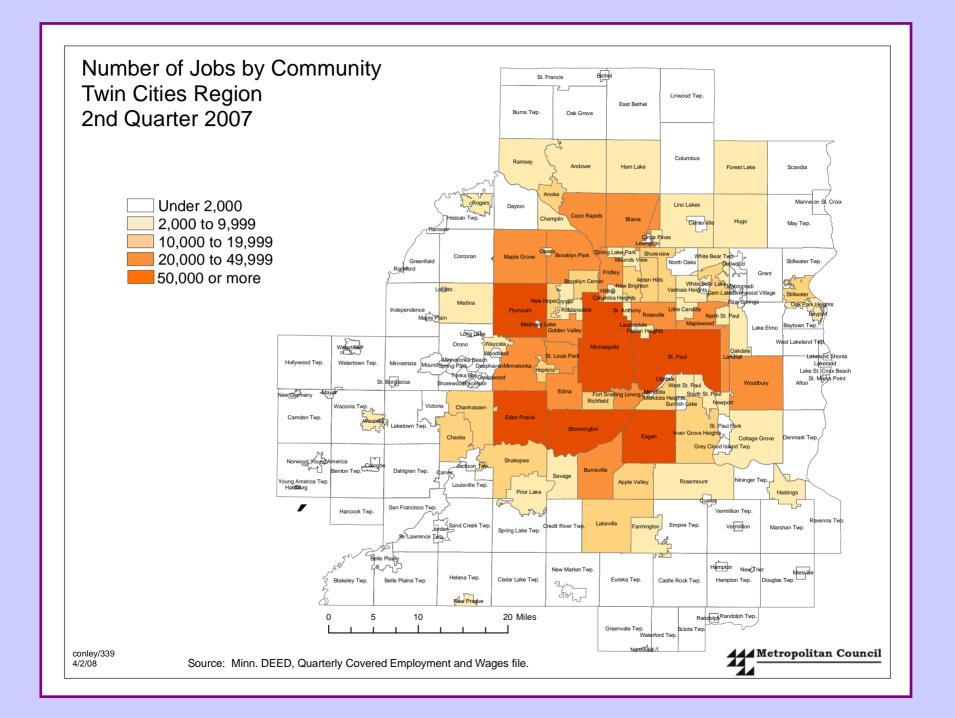


Total employment (in millions)

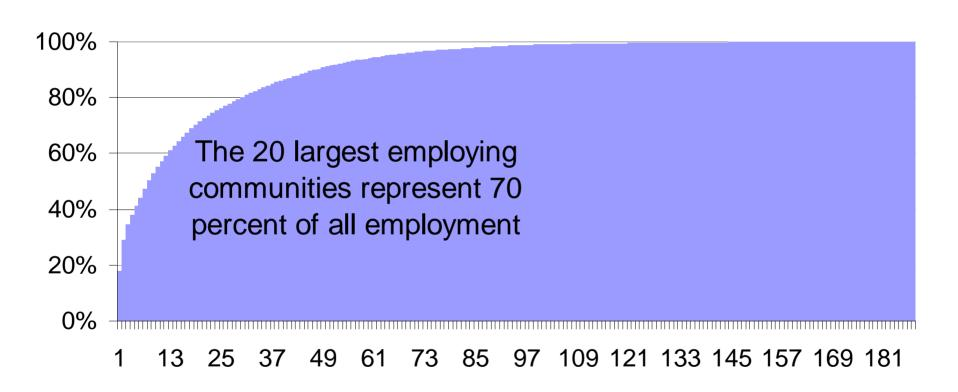
→ Annual change

Source: Quarterly Census of Employment and Wages, Minnesota Department of Employment and Economic Development



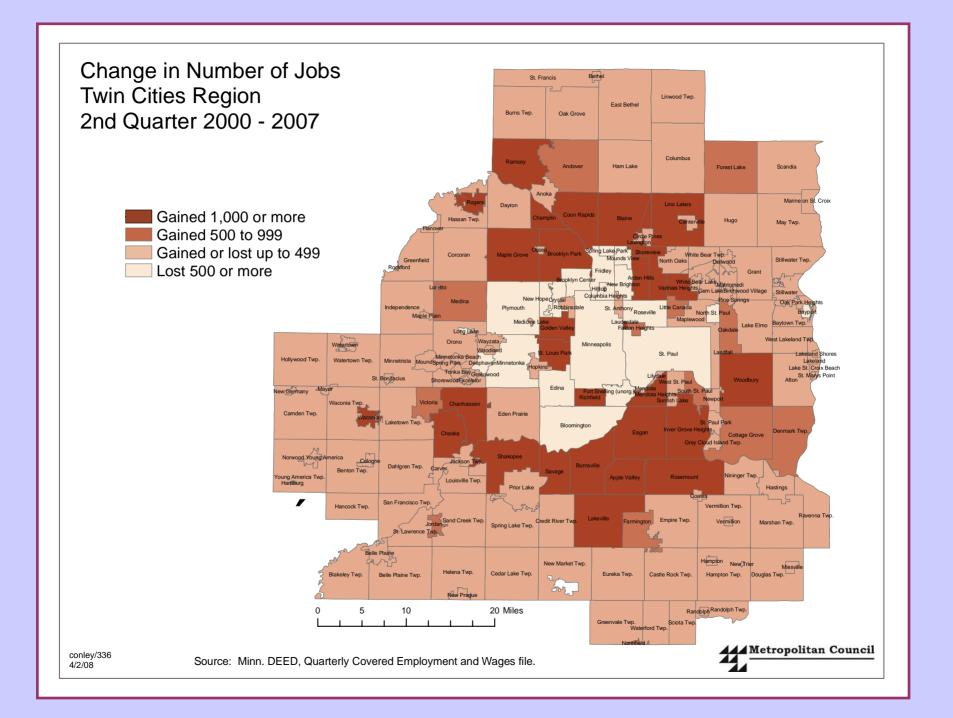


Concentration of employment



Source: Quarterly Census of Employment and Wages, Minnesota Department of Employment and Economic Development





Job gainers and losers

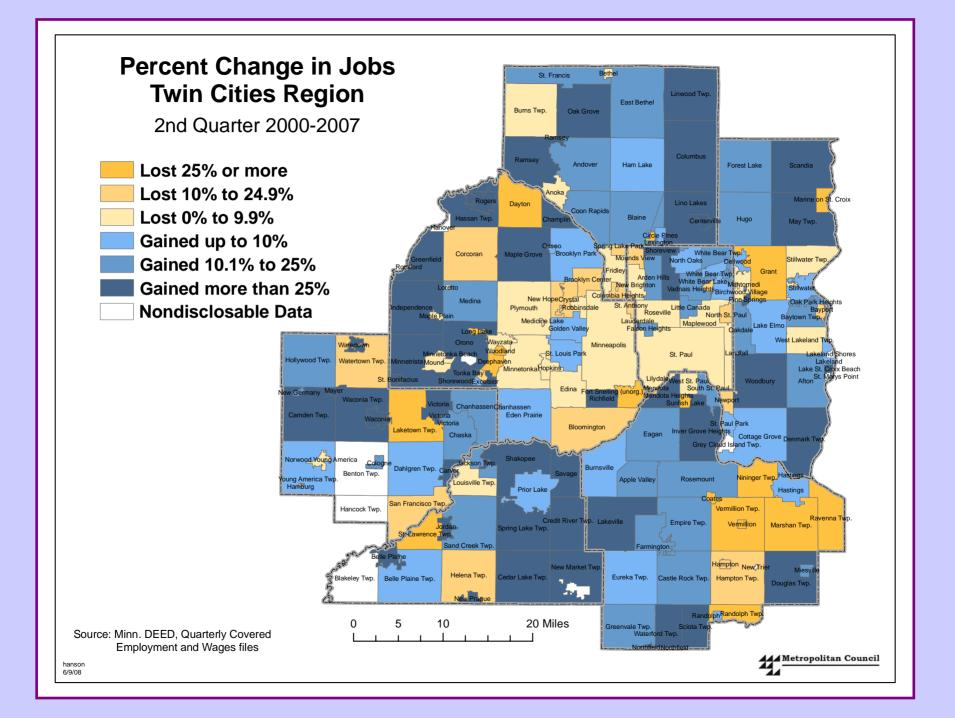
Largest job gains:

- Maple Grove (11,521)
- Eagan (9,421)
- Richfield (5,188)
- Woodbury (4,422)
- Shakopee (4,061)
- Blaine (3,428)
- Lakeville (3,340)

Largest job loss:

- Minneapolis (-14,099)
- Bloomington (-13,501)
- Airport (-9,410)
- St. Paul (-6,871)
- Edina (-4,301)
- Brooklyn Center (-3,763)
- Minnetonka (-3,614)





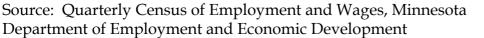
Job gainers and losers

Largest job growth:

- Maple Grove (63%)
- Rogers (54%)
- Savage (50%)
- Champlin (48%)
- Lino Lakes (47%)
- Richfield (44%)
- New Prague (44%)
- Jordan (38%)

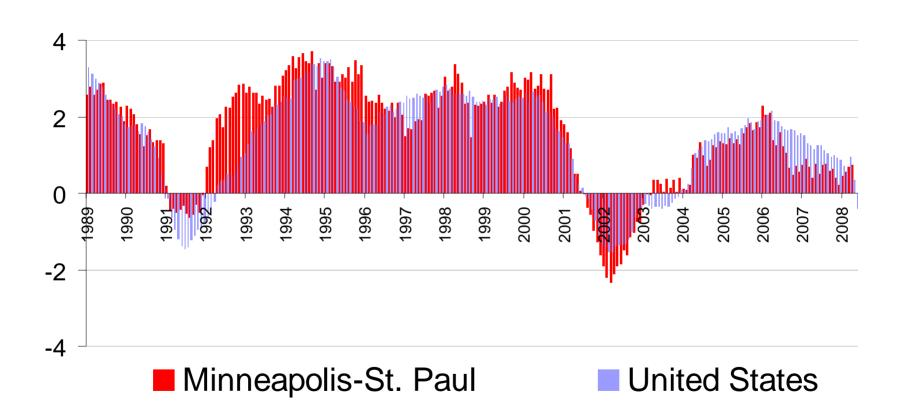
Largest job loss:

- Deephaven (-55%)
- Dayton (-35%)
- Long Lake (-28%)
- Airport (-26%)
- Brooklyn Center (-23%)
- Crystal (-23%)
- Columbia Heights (-22%)
- Corcoran (-21%)





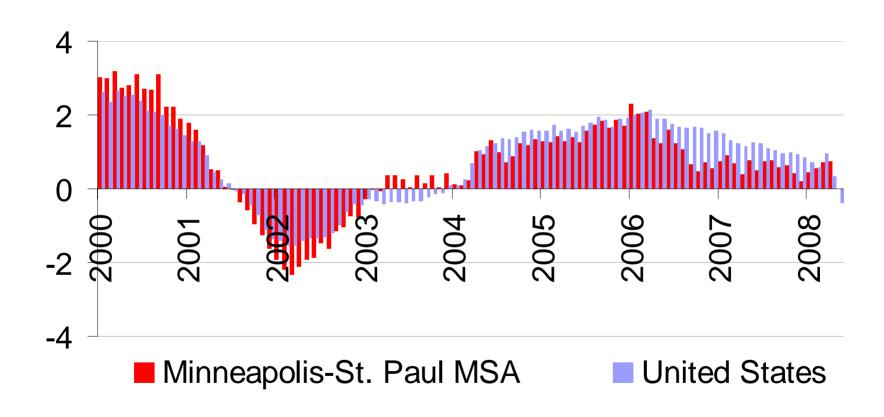
Year-to-year employment change



Source: Current Employment Statistics, Minnesota Department of Employment and Economic Development



Year-to-year employment change



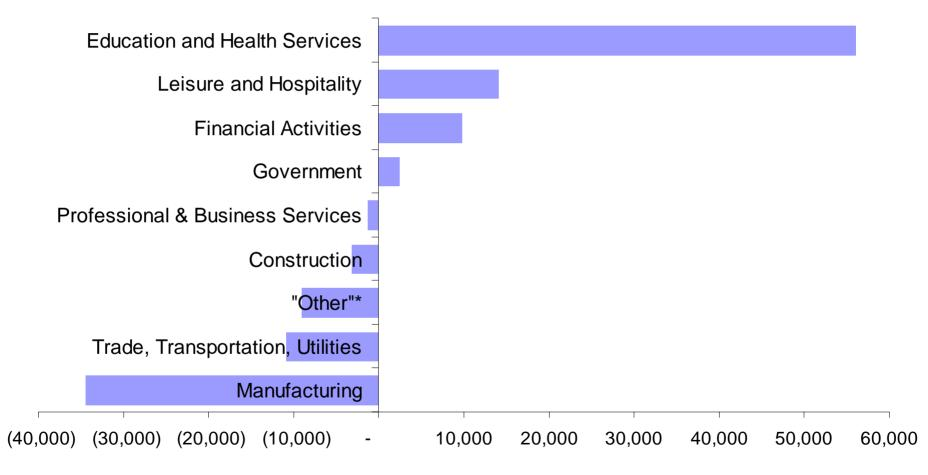
Source: Current Employment Statistics, Minnesota Department of Employment and Economic Development





- A less favorable industry mix for this decade
- Changes in hours worked
- Productivity increases
- Change in data collection

Employment change, 2000-2007



Source: Quarterly Census of Employment and Wages, Minnesota Department of Employment and Economic Development





- A less favorable industry mix for this decade
- Changes in hours worked
- Productivity increases
- Change in data collection

Employment Trends in the Twin Cities



Libby Starling
Research Manager
651-602-1135
libby.starling@
metc.state.mn.us

